# StocksPLUS Fund

## INSTITUTIONAL CLASS ACCUMULATION AND INCOME **SHARES**

#### **Fund Description**

The StocksPLUS Fund offers investors exposure to the returns of the S&P 500 Index via non-leveraged positions in futures and swaps which are collateralised by an actively managed portfolio of short-duration, fixed income securities. The fixed income portfolio offers the potential for excess returns relative to the index.

#### Potential Investor Benefits

This fund aims to outperform the benchmark by generating excess returns over the prevailing money market rate from an actively managed bond portfolio.

## **Potential Fund Advantage**

The fund offers potential excess returns over equities that are uncorrelated with active equity managers by employing a high quality bond portfolio.

## **Risk and Reward profile**

**Credit and Default Risk:** A decline in the financial health of an issuer of a fixed income security can lead to an inability or unwillingness to repay a loan or meet a contractual obligation. This could cause the value of its bonds to fall or become worthless. Funds with high exposures to non-investment grade securities have a higher exposure to this risk. **Currency Risk:** Changes in exchange rates may cause the value of investments to decrease or increase. **Equity Risk:** The value of equity or equity related securities may be affected by stock market movements. Drivers of price fluctuations include general economic and political factors as well as industry. or company specific factors. Derivatives and Counterparty Risk: The use of certain derivatives could result in the fund having a greater or more volatile exposure to the underlying assets and an increased exposure to counterparty risk. This may expose the fund to larger gains or losses associated with market movements or in relation to a trade counterparty being unable to meet its obligations. Fixed Income Risk: There is a risk that the institution which issued the securities will fail, which would result in a loss of income to the fund. Fixed income values are likely to fall if interest rates rise. Liquidity Risk: Difficult market conditions could result in certain securities becoming hard to sell at a desired time and price. Interest Rate Risk: Changes in interest rates will usually result in the values of bond and other debt instruments moving in the opposite direction (e.g. a rise in interest rates likely leads to fall in bond prices).

## Morningstar Rating<sup>™</sup> ★ ★ ★

#### **Kev Facts**

	Accumulation	Income
Bloomberg Ticker	PIMSISA	PIMSPII
ISIN	IE0002459539	IE0002460644
Sedol	B6RKKT3	241133
CUSIP	G7096V575	G7096V583
Valoren	1420281	1420278
WKN	A0DN8S	A0DN8T
Inception Date	31/12/1998	22/11/2001
Distribution	-	Quarterly
Unified Management Fee	0.55% p.a.	0,55% p.a.
Fund Type	UC	CITS
Portfolio Manager	Bryan Tsu, Jing Y	ang, Marc Seidner
Total Net Assets	5.0 (USD	in Billions)
Fund Base Currency	U	SD
Share Class Currency	U	SD

ESG Category Article 6 Funds: Article 6 funds do not have sustainable investment as its objective, nor do they promote environmental and/or social characteristics. While such funds integrate sustainability risks into its investment policy (as further outlined in the Prospectus) and this integration process forms part of the investment level due diligence of the fund, ESG information is not the sole or primary consideration for any investment decision with respect to the fund. ESG capabilities information provided are for informational purposes only. As the Fund is actively managed and does not promote environmental or social characteristics, the climate related holdings are not static and may vary considerably overtime.

#### MANAGER

PIMCO Global Advisors (Ireland) Limited

## **INVESTMENT ADVISOR**

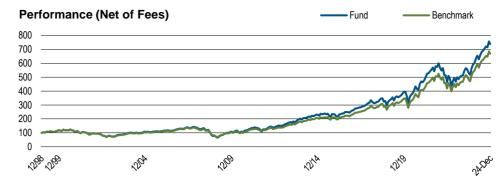
## PIMCO LLC

For questions regarding the PIMCO Funds: Global Investors Series plc, please call +353 1 7769990. Retail investors should contact their Financial intermediary.

pimco.com

## STOCKSPLUS FUND

#### Past performance does not predict future results.



## PIMCO Fund Statistics Effective Duration (yrs) 0.24 Benchmark Duration (vrs) 0.00

Effective Duration (yrs)	0.24
Benchmark Duration (yrs)	0.00
Current Yield (%)⊕	4.48
Estimated Yield to Maturity (%) $\oplus$	5.07
Annualised Distribution Yield (%) <sup>†</sup>	4.86
Average Coupon (%)	4.40
Effective Maturity (yrs)	0.90

Chart shows performance from the first month-end, rebased to 100, for the oldest share class. Source: PIMCO

## Past performance does not predict future results.

Performance (Net of Fees)	1 Mo.	3 Mos.	6 Mos.	1 Yr.	3 Yrs.	5 Yrs.	10 Yrs.	SI
Institutional, Acc (%)	-2.55	2.16	8.10	24.76	7.12	13.27	12.37	7.99
Institutional, Inc (%)	-2.56	2.15	8.11	24.77	7.12	13.27	12.37	9.25
Benchmark (%)	-2.42	2.31	8.22	24.50	8.43	13.98	12.49	_

Past Performance is not a guarantee or reliable indicator of future results and no guarantee is being made that similar returns will be achieved in the future.

Past performance does not predict future results.

Performance (Net of Fees)	Dec'2019-Dec'2020	Dec'2020-Dec'2021	Dec'2021-Dec'2022	Dec'2022-Dec'2023	Dec'2023-Dec'2024
Institutional, Acc (%)	18.53	27.96	-21.95	26.24	24.76
Institutional, Inc (%)	18.54	27.97	-21.96	26.24	24.77
Benchmark (%)	17.75	28.16	-18.51	25.67	24.50

The following information is additional to, and should be read only in conjunction with, the calendar year performance data presented below

Past performance does not predict future results.											
Calendar Year (Net of Fees)	2014	2015	2016	2017	2018	2019	2020	2021	2022	2023	YTD
Institutional, Acc (%)	13.43	0.39	12.40	22.14	-5.81	32.62	18.53	27.96	-21.95	26.24	24.76
Institutional, Inc (%)	13.50	0.38	12.40	22.15	-5.84	32.63	18.54	27.97	-21.96	26.24	24.77
Benchmark (%)	12.99	0.75	11.23	21.10	-4.94	30.70	17.75	28.16	-18.51	25.67	24.50

The benchmark is the S&P 500 Index (Net of dividend withholding tax)

All periods longer than one year are annualised. SI is the performance since inception.

## **ABOUT THE BENCHMARK**

The fund is considered to be actively managed in reference to the below benchmark as further outlined in the prospectus and key investor information document / key information document.

S&P 500 Index (Net of dividend withholding tax) is an unmanaged market index generally considered representative of the stock market as a whole. The Index focuses on the large-cap segment of the U.S. equities market. It is not possible to invest directly in an unmanaged index. Unless otherwise stated in the prospectus or in the relevant key investor information document/ key information document, the Fund is not managed against a particular benchmark or index, and any reference to a particular benchmark or index in this factsheet is made solely for risk or performance comparison purposes.<sup>∓</sup>

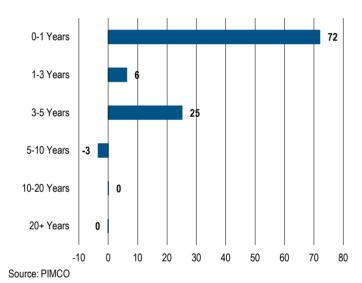
## STOCKSPLUS FUND

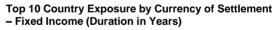
## ΡΙΜΟΟ

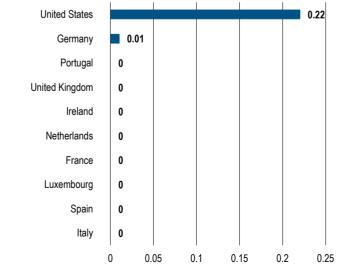
## Top 10 Holdings (%MV)\*

	.4
CDX IG42 5Y ICE 5.	.6
	.9
FIN FUT US 5YR CBT 12/31/24 3.	.6
FNMA PASS THRU 30YR #MA5422 3	.2
U S TREASURY INFLATE PROT BD 2	.1
FNMA PASS THRU 30YR #MA5445 2	.1
FNMA PASS THRU 30YR #MA4894	.6
FNMA PASS THRU 30YR #SD8315	.4
FNMA PASS THRU 30YR #SD4679	.1
*Top 10 holdings as of 30/09/2024. Source: PIMCO	

## Maturity (%MV)



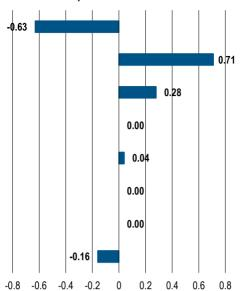





Countries are categorized by currency of settlement. EMU-member countries reflect the country of exposure for EUR-denominated securities. Europe represents European Union instruments that cannot be separated by specific country. Source: PIMCO

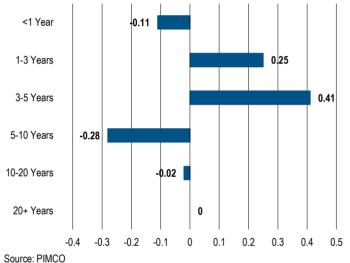
## Sector Allocation (Duration in Years)



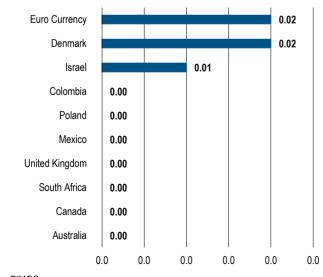


Source: PIMCO





## Top 10 Currency Exposure (%MV)



Source: PIMCO

#### pimco.com

## PIMCO

PIMCO calculates a Fund's Estimated Yield to Maturity by averaging the yield to maturity of each security held in the Fund on a market weighted basis. PIMCO sources each security's yield to maturity from PIMCO's Portfolio Analytics database. PIMCO sources the security's yield to maturity from PIMCO's Portfolio Analytics database. PIMCO sources the security's yield to maturity from AlPMCO's Portfolio Analytics database. PIMCO sources the security's yield to maturity from AlPMCO's Portfolio Analytics database. PIMCO sources the security's yield to maturity from AlPMCO's Portfolio Analytics database. PIMCO sources the security's yield to maturity for that security from a PIMCO' mark based on prior data. The source data used in such circumstances is a static metric and PIMCO marks on representation as to the accuracy of the data for the purposes of calculating the Estimated Yield to Maturity. The Estimated Yield to Maturity is provided for illustrative purposes on their yeat mot of the likely returns of any investment. Annualised Distribution Yield is as of last quarter ending 31/12/2024. Where permitted by the investment guidelines stated in the portfolios offering documents, "other" may include exposure to, convertibles, preferred, common stock, equity-related securities, and Yankee bonds. "Net Other Short Duration Instruments includes securities and other instruments (except instruments ted to emerging markets by country of risk) with an effective duration less than one year and rated investment grade or higher or, interest mede by PIMCO to be of comparable quality, commingle liquidity funds, uninvested cash, interest reeivables, net unsettled trades, broker money, short duration derivatives offsets. With respect to certain categories of short duration securities, the Adviser reserves the discretion to require a minimum credit rating higher than investment grade for inclusion in this category. Derivatives Offsets includes offsets associated with investments in futures, swaps and other derivatives souch offsets m

Marketing Communication: This is a marketing communication. This is not a contractually binding document and its issuance is not mandated under any law or regulation of the European Union or the United Kingdom. This marketing communication does not include sufficient detail to enable the recipient to make an informed investment decision. Please refer to the Prospectus of the UCITS and to the KIID/KID before making any final investment decisions.

For professional use only: Per the information available to us you fulfill the requirements to be classified as professional clients as defined in the MiFiD II Directive 2014/65/EU Annex II Handbook. Please inform us if otherwise. The services and products described in this communication are only available to professional clients as defined in the MiFiD II Directive 2014/65/EU Annex II Handbook and its implementation of local rules and as defined in the Financial Conduct Authority's Handbook. This communication is not a public offer and individual investors should not rely on this document. Opinion and estimates offered constitute our judgment and are subject to change without notice, as are statements of financial market trends, which are based on current market conditions. We believe the information provided here is reliable, but do not warrant its accuracy or completeness.

For qualified investor use only: Per the information available to us you fulfill the requirements to be classified as professional clients as defined by the Swiss Collective Investment Schemes Act of 23 June 2006 ("CISA"). The information provided herein does not constitute an offer of the product incorporated in Ireland, in Switzerland pursuant to the Swiss Federal Law on Financial Services ("FinSA") and its implementing ordinance. This is solely an advertisement pursuant to FinSA and its implementing ordinance for the product. Swiss representative and paying agent : BNP PARIBAS, Paris, Zurich branch, Selnaustrasse 16, 8002 Zurich, Switzerland. The prospectus, articles of association, Key Information Document(s) and annual and semi-annual financial reports of the product may be obtained free of charge from the Swiss representative.

Additional Information/Documentation: A Prospectus is available for PIMCO Funds and UCITS Key Investor Information Documents (KIIDs) (for UK investors) and Packaged retail and insurance-based investment products (PRIIPS) key information document (KIDs) are available for each share class of each the sub-funds of the Company. The Company's Prospectus can be obtained from www.fundinfo.com and is available in English, French, German, Italian, Portuguese and Spanish. The KIIDs and KIDs can be obtained from www.fundinfo.com and are available in one of the official languages of each of the EU Member States into which each sub-fund has been notified for marketing under the Directive 2009/65/EC (the UCITS Directive). In addition, a summary of investor rights is available from www.pimco.com. The summary is available in English. The sub-funds of the Company are currently notified for marketing into a number of EU Member States under the UCITS Directive. PIMCO Global Advisors (Ireland) Limited can terminate such notifications for any share class and/or sub-fund of the Company at any time using the process contained in Article 93a of the UCITS Directive.

#### PERFORMANCE AND FEES

PERFORMANCE AND FEES Past performance is not a guarantee or a reliable indicator of future results. The "gross of fees" performance figures, if included, are presented before management fees and custodial fees, but do reflect commissions, other expenses and reinvestment of earnings. The "net of fees" performance figures reflect the deduction of ongoing charges. All periods longer than one year are annualized. Investments made by a Fund and the results achieved by a Fund are not expected to be the same as those made by any other PIMCO-advised Fund, including those with a similar name, investment objective or policies. A new or smaller Fund's performance may not represent how the Fund is expected to or may perform in the long-term. New Funds have limited operating histories for investors to evaluate and new and smaller Fund's performance for each joint assets to achieve investment and trading efficiencies. A Fund may be forced to sell a comparatively large portion of its portfolio to meet significant shareholder redemptions for cash, or hold a comparatively large portion of its portfolio in cash due to significant share purchases for cash, in each case when the Fund otherwise would not seek to do so, which may adversely affect performance. Investments made by a Fund and the results achieved by a Fund are not expected to be the same as those made by any other PIMCO-advised Fund, including those with a similar name, investment objective or policies. A new or smaller Fund's performance may not represent how the Fund is expected to or may perform in the long-term. New Funds have limited operating histories for investors to evaluate and new and smaller Fund's may not attract sufficient assets to achieve investment and trading efficiencies. A Fund may be forced to sell a comparatively large portion of its portfolio to meet significant shareholder redemptions for cash, or hold a comparatively large portion of its portfolio in cash due to significant share purchases for cash, in each case when the Fund otherwise would no

Outlook: Statements concerning financial market trends or portfolio strategies are based on current market conditions, which will fluctuate. There is no guarantee that these investment strategies will work under all market conditions or are appropriate for all investors and each investor should evaluate their ability to invest for the long term, especially during periods of downturn in the market. Outlook and strategies are subject to change without notice.

PIMCO GIS Funds: Global Investors Series plc is an open-ended investment company with variable capital and with segregated liability between Funds incorporated on 10 December, 1997 and is authorised in Ireland by the Central Bank as an undertaking for collective investment in transferable securities pursuant to the European Communities (Undertakings for Collective investment in Transferable securities) Regulations, 2011 (S.I. No. 352 of 2011) as amended. The information is not for use within any country or with respect to any person(s) where such use could constitute a violation of the applicable law. The information contained in this communication is intended to supplement information contained in the prospectus of the series of these Funds carefully before investing. This and other information is contained in the Fund's prospectus. Please read the prospectus carefully before investing and no guarantee is being made that similar returns will be achieved in the future. Returns are net of fees and other expenses and include reinvestment of dividends. The performance data represents past performance and investment return and principal value will fluctuate so that the PIMCO GIS Funds shares, when redeemed, may be worth more or less including non-U.S. or non-Euro currency fluctuations and political or economic uncertainty. For informational purposes only. Please note that not all Funds are registered for sale in every jurisdiction. Please contact PIMCO for more information. For additional information and/or a copy of the Fund's prospectus, please registered for sale in every iurisdiction. Please contact PIMCO for more information. For additional information and/or a copy of the Fund's prospectus, please contact the Administrator: State Street Fund Services (Irreland) Limited, Telephone +353-1-776-0142, Fax +353-1-562-5517. © 2025

(Ireland) Limited, Telephone +353-1-776-0142, Fax +353-1-562-5517.© 2025 **PIMCO Europe Ltd (Company No. 2604517, 11 Baker Street, London W1U 3AH, United Kingdom)** is authorised and regulated by the Financial Conduct Authority (FCA) (12 Endeavour Square, London Texp PiMCO Europe Carb Evices and provided exclusively to professional clients, the appropriateness of such is always affirmed. **PIMCO Europe** GmbH (Company No. 192083, Seidlstr. 24-24a, 80335 Munich, Germany), **PIMCO Europe** CimbH Italian Branch (Company No. 10005170963, Via Turati nn. 25/27 (angolo via Cavalieri n. 4) 20121 Milano, Italy), **PIMCO Europe** GmbH Irish Branch (Company No. 909462, 57B Harcourt Street Dublin D02 F721, Ireland), **PIMCO Europe** GmbH IX Branch (Company No. F2037712, 11 Baker Street, London W1U 3AH, UK), **PIMCO Europe** GmbH Tencin Branch (Company No. 909462, 57B Harcourt Street Dublin D02 F721, Ireland, **PIMCO Europe** GmbH Irelation Branch (Company No. 909462, 57B Harcourt Street Dublin D02 F721, Ireland, **PIMCO Europe** GmbH French Branch (Company No. 909462, 57B Harcourt Street Dublin D02 F721, Ireland, **PIMCO Europe** GmbH French IK: APA28 (6439 Frankfurt am Main) in Germany in accordance with Section 15 of the German regulated by the German Federal Financial Supervisory Authority (BaFin) (Mare-Curie-Str. 24-28, 60439 Frankfurt am Main) in Germany in accordance with Section 15 of the German Securities Institutions Act (WnIG). The Italian Branch (UK Branch, UK Branch, UK Branch, UK Branch, He European Union (Markets in Financial Act; (2) Irish Branch: the Commissione Pacianale per le Società e la Borsa (CONSOB) (Giovanni Battista Martini, 3 - 00198 Rome) in accordance with Actice 27 of the Latian Consolidated Financial Act; (2) Irish Branch. the Regulations 2017, as amended' (3) UK Branch. the Financial Conduct Authority (FCA) (12 Endeavour Square, London E20 JJN); (4) Spanish Branch: the Comission Pacianale per le Società e la Borsa (CONSOB) (Giovanni Battista Martini, 3 - 00198 Rome) in accordance with Arti 35 of Dir